Articulated Boom Lifts ANSI A92.20, CSA B354.6

Genie® Z®-45/25J DC

Specifications

Models	Z-45/25J DC	
Measurements	US	Metric
Working height max. ⁽¹⁾	51 ft 9 in	15.94 m
Platform height max.	45 ft 9 in	13.94 m
Horizontal reach max.	25 ft 1 in	7.65 m
Up and over clearance max.	23 ft 9 in	7.24 m
Platform length	2ft 6in	0.76 m
B Platform width	6ft	1.83 m
• Height - stowed (tires)	6 ft 7 in	2.00 m
■ Length - stowed (tires)	22 ft 5 in	6.83 m
3 Width	5 ft 10.25 in	1.79 m
Wheelbase	6ft 8in	2.03 m
G Ground clearance - center	9.5 in	0.24 m

Productivity

1 Touriouvity		
Lift capacity max unrestricted	500 lb	227 kg
Platform rotation	160°	
Jib length	5 ft	1.52 m
Vertical jib rotation	135°	
Turntable rotation	355°	
Turntable tailswing	0 in	0 cm
Drive speed - stowed ⁽²⁾	3.0 mph	4.8 km/h
Drive speed - raised	0.61 mph	1.0 km/h
Gradeability - stowed ⁽²⁾	30 %	
Tilt sensor activation (front to back/side to side)	2.5°- 4.5°/4.5°	
Turning radius - inside/outside	6 ft/14 ft	1.8 m/4.27 m
Tires (solid, non-marking)	9×14.5 in	$0.23 \times 0.37 \mathrm{m}$

Power

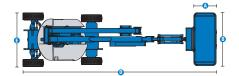
Power	48 V DC (8×6 V 350 Ah)		
Auxiliary power unit	24V DC		
Hydraulic tank capacity	8 gal	30.3 L	

Weight(3) and Floor Loading(4)

morgine und rioor Eodding		
Weight (tires)	16,315 lb	7,400 kg
Tire contact pressure	100 psi	689 kPa
Occupied floor pressure (tires)	315 psf	15.08 kPa

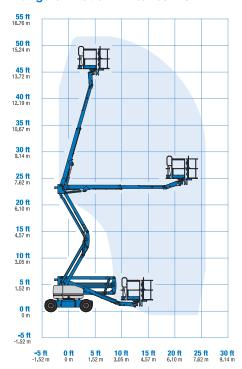
Sound and Vibration Levels

Sound Pressure level (ground workstation)	< 70 dBA	
Sound Pressure level (platform workstation)	< 70 dBA	
Vibrations	8 ft 2 in/s ²	2.5 m/s ²





Range of motion Z-45/25J DC



⁽¹⁾ The Heithe equivalent of working height adds 21th to platform height. The imperial equivalent adds of to platform height.
(2) Gradeability applies to driving on slopes and may vary depending on options and machine configurations. See operator's manual for details regarding slope ratings.
(3) Weight refers to standard configuration and may vary depending on options and/or country standards.
(4) Floor loading information is approximate and may vary depending on options and machine configurations. It should be used only with adequate safety factors.




⁽¹⁾ The metric equivalent of working height adds 2m to platform height. The imperial equivalent adds 6ft to

Articulated Boom Lifts ANSI A92.20, CSA B354.6

Genie® Z®-45/25J DC

SKU: Standard Model

- **Z45JDC01AE0050:** Z-45/25J DC, DC Power, 2WD
 - * Build to Order



S Standard
S+ Standard +
BtO Build to Order
Standard Features
Options







Quiet Operation

Zero Tailswing

Dual Parallel Linkage



Genie Genuine Accessories(1)

- Lift Tools Productivity Tools
- Tech Pro Link Handheld Device

(1) More accessories available from Genie Genuine Parts.

Product specifications are subject to change without notice or obligation. Photographs and/or drawings herein are for illustrative purposes only. Refer to the appropriate Operator's Manual for instructions on proper equipment use. Failure to follow instructions in the Operator's Manual may result in serious injury or death. The only warranty applicable to our equipment is the standard written warranty applicable to the particular product and sale and we make no other warranty, express or implied. Products and services listed may be trademarks, service marks or trade names of Terex Corporation and/or their subsidiaries in the USA and many other countries. Terex, Genie, Quality By Design, Xtra Capacity, Lift Power, Lift Guard, Lift Tools, Lift Connect and Tech Pro Link are registered trademarks of Terex Corporation or its subsidiaries.

04/22



